
Binocular Hensold (ap.1904)

Removing the Sprenger - Leman prism

by Anna Vacani MA

A few pictures of the Hensold







Removing the Sprenger – Leman prism

- Do not touch the prism on any part of the binoculars' body, as you can destroy the prism!
- It is an awkward movement: keep the prism knife-edge away from touching the binoculars' body.
- Let's see how it is doing the expert Terry
 Vacani








Let's look at every one step











The prism is removed.



• The shape of the prism is the same as the binoculars' body.


A few pictures of the prism











These photographs are copy right of Anna Vacani MA and must not be reproduced, without promotion.